Make Beautiful Jewelry: 18 Expert Tips to Unleash Your Creativity



Make Beautiful Jewelry: 18 Expert Tips

★ ★ ★ ★ 5 out of 5

Language : English

File size : 16401 KB

Text-to-Speech : Enabled

Enhanced typesetting: Enabled

Print length : 66 pages

Lending : Enabled

Screen Reader : Supported



Jewelry making is an art form that allows you to express your individuality and create unique pieces that reflect your style and personality. Whether you're a seasoned jeweler or just starting out, these 18 expert tips will guide you towards creating exquisite jewelry that will captivate and inspire.

1. Choose the Right Materials

The materials you choose will have a significant impact on the final product. Consider the durability, color, texture, and weight of different materials to find the ones that best suit your design.

2. Use the Right Tools

Having the right tools can make the jewelry-making process much easier and more enjoyable. Invest in quality tools that are specifically designed for jewelry making, such as pliers, cutters, and a jeweler's saw.

3. Start with Basic Techniques

Before embarking on complex designs, it's important to master the basics. Learn how to make simple wire wraps, bead stringing, and metalworking techniques to build a solid foundation.

4. Be Patient

Jewelry making can be a time-consuming process, but it's important to be patient and take your time. Rushing through the process can lead to mistakes and less than satisfactory results.

5. Experiment with Different Designs

Don't be afraid to experiment with different designs and techniques. The more you experiment, the more you'll learn and the more unique your jewelry will be.

6. Find Inspiration

Look for inspiration everywhere, from nature to fashion magazines to online galleries. The more inspiration you have, the easier it will be to come up with original designs.

7. Improve Your Craft

The best way to improve your jewelry-making skills is to practice regularly. The more you practice, the better you will become at crafting high-quality jewelry.

8. Learn from Others

There are many ways to learn from other jewelry makers, such as taking classes, attending workshops, and joining online communities. Sharing

knowledge and experiences can help you grow as a jeweler.

9. Use Quality Findings

The findings, such as clasps and earring hooks, are an important part of jewelry making. Use high-quality findings to ensure that your jewelry is durable and long-lasting.

10. Finish Your Jewelry Properly

Once you're finished making your jewelry, it's important to finish it properly. This includes cleaning, polishing, and applying any necessary protective coatings.

11. Package Your Jewelry Professionally

The way you package your jewelry can make a big difference in how it is perceived. Use professional packaging materials to protect your jewelry and make it look its best.

12. Sell Your Jewelry

If you're interested in making money from your jewelry, there are many ways to sell it, such as online marketplaces, craft fairs, and boutiques.

13. Wear Your Jewelry

Don't forget to wear your jewelry! The best way to show off your creations is to wear them yourself.

14. Get Feedback

Ask for feedback from friends, family, and other jewelry makers to help you improve your skills and designs.

15. Be Creative

Jewelry making is an art form that allows you to express yourself creatively. Don't be afraid to experiment with different materials, techniques, and designs to create unique and meaningful pieces.

16. Have Fun

Above all, jewelry making should be fun. If you're not enjoying the process, it's hard to create beautiful jewelry. Relax and enjoy the experience.


17. Find Your Style

As you continue to practice and experiment, you will develop your own unique style. Embrace your individuality and let it shine through in your jewelry creations.

18. Keep Learning

The world of jewelry making is constantly evolving. There are always new techniques and materials to learn. Embrace new knowledge and continue to expand your skills.

With practice, patience, and creativity, you can make beautiful jewelry that will be cherished for years to come. These 18 expert tips will guide you on your journey towards creating exquisite pieces that reflect your unique style and inspire those around you.











Make Beautiful Jewelry: 18 Expert Tips

★★★★★ 5 out of 5

Language : English


File size : 16401 KB

Text-to-Speech : Enabled

Enhanced typesetting : Enabled


Print length : 66 pages

Lending : Enabled Screen Reader : Supported



Dk Workbooks Science Third Grade: An In-Depth Exploration of Learning and Discovery

Science education plays a pivotal role in shaping young minds, fostering curiosity, critical thinking skills, and a lifelong appreciation for the natural...



Ex Parte Milligan Reconsidered: A Long Tail Analysis

Ex Parte Milligan was a landmark Supreme Court case that ruled that military tribunals could not try civilians in areas where the civil courts...