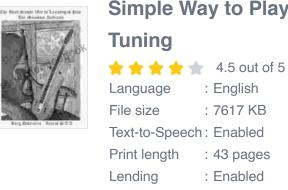
Simple Way To Play The Mountain Dulcimer Daa Ionian Tuning

The mountain dulcimer is a beautiful and unique instrument that is perfect for beginners. It is relatively easy to learn to play, and the Daa Ionian tuning is a great place to start. In this article, we will show you how to tune your dulcimer to Daa Ionian and teach you some simple songs to get you started.



Simple Way to Play the Mountain Dulcimer DAA Ionian



Tuning Your Dulcimer to Daa Ionian

To tune your dulcimer to Daa Ionian, you will need a tuner or a pitch pipe. The Daa Ionian tuning is as follows:

- String 1 (lowest string): D
- String 2: A
- String 3 (highest string): A

To tune your dulcimer using a tuner, simply pluck each string and adjust the tuning peg until the tuner indicates that the string is in tune. If you are using a pitch pipe, blow into the pipe and then pluck the corresponding string on your dulcimer. Adjust the tuning peg until the string matches the pitch of the pipe.

Simple Songs for Beginners

Once your dulcimer is in tune, you can start learning to play some simple songs. Here are a few to get you started:

Twinkle, Twinkle Little Star

The melody for "Twinkle, Twinkle Little Star" is as follows:

D A A D D A A D D A A D D A A A D D A A G G G A D A A D D A A D

To play the song, simply pluck the strings in the order shown in the tablature. You can use your right hand to strum the strings or use your left hand to pluck them individually.

Mary Had a Little Lamb

The melody for "Mary Had a Little Lamb" is as follows:

To play the song, simply pluck the strings in the order shown in the tablature. You can use your right hand to strum the strings or use your left hand to pluck them individually.

Amazing Grace

The melody for "Amazing Grace" is as follows:

D D A A G G G A D D A A D D A A D D D G G G A D D A A D D G G

To play the song, simply pluck the strings in the order shown in the tablature. You can use your right hand to strum the strings or use your left hand to pluck them individually.

Tips for Beginners

Here are a few tips for beginners learning to play the mountain dulcimer:

- Be patient. It takes time and practice to learn to play any instrument.
- Start with simple songs and gradually work your way up to more complex ones.
- Don't be afraid to experiment. There are many different ways to play the mountain dulcimer.
- Have fun! Playing music should be enjoyable.

Learning to play the mountain dulcimer in Daa Ionian tuning is a great way to start your musical journey. With a little practice, you will be able to play beautiful melodies and songs. So what are you waiting for? Get started today!


Simple Way to Play the Mountain Dulcimer DAA Ionian Tuning






File size: 7617 KBText-to-Speech :EnabledPrint length: 43 pagesLending:Enabled





Dk Workbooks Science Third Grade: An In-Depth Exploration of Learning and Discovery

Science education plays a pivotal role in shaping young minds, fostering curiosity, critical thinking skills, and a lifelong appreciation for the natural...



Ex Parte Milligan Reconsidered: A Long Tail Analysis

Ex Parte Milligan was a landmark Supreme Court case that ruled that military tribunals could not try civilians in areas where the civil courts...